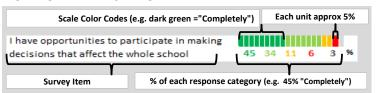
UNIV OF CHGO CHTR-NKO

MY VOICE, MY SCHOOL Parent/Guardian Survey 2014 Report

HOW TO READ THIS REPORT



MEASURE SCORES

Scores are calculated by aggregating the response items in that measure, giving more weight to those reponse items that are harder to agree with.

· Because schools are compared to other schools in the district, performance may be labeled "weak" despite having a majority of positive responses to individual items.



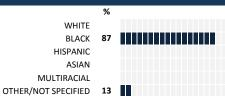
0-19 VERY WEAK

RESPONSE RATE

My School's Response Rate

- Results not reported for schools with a response rate less than 30%
- Results not reported for subgroups of less than 10; however, subgroup responses are included in school's aggregate ("All") results.
- · Response rate estimated by dividing the school's April 2014 enrollment by total number of children parents report having at the school.

SURVEYED PARENT RACE



SCHOOL RECOMMENDATION

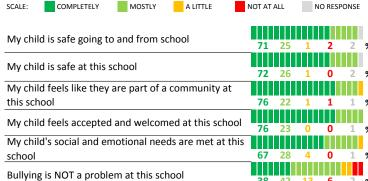
My School's Average Score

9.1

49%

SCHOOL SAFETY

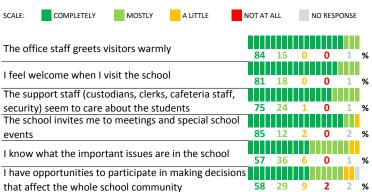
How much do you agree with the following statements about your child's school?



SCHOOL COMMUNITY

My School's Score	83	VERY STRONG
IVIY JUILOUI 3 JUUI C	65	VERT STRONG

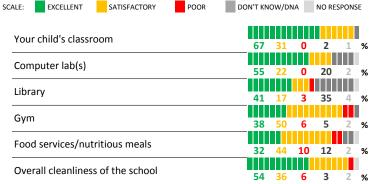
How much do you agree with the following statements about your child's school?



QUALITY OF FACILITIES

My School's Score	51	NEUTRAL
-------------------	----	---------

How would you rate the quality of the following facilities at your school?



PARENT-TEACHER PARTNERSHIP

My School's Score	70	STRONG
-------------------	----	--------

How much do you agree with the following statements about your child's						
teacher?						
SCALE: COMPLETELY MOSTLY A LITTLE	IOT AT	ALL	N	IO RESE	ONSE	
The teacher(s) respects me	87	13	0	0	0	%
The teacher(s) does his or her best to help my child	Ш					
learn	87	11	1	0	1	%
The teacher(s) always has my child's best interest in						
mind	83	15	1	0	1	%
I am comfortable sharing my concerns with this						
teacher(s)	87	12	2	0	0	%
My shild can learn a lot from this teacher(s)						_
My child can learn a lot from this teacher(s)		16	1	0	1	%
My child will be more successful as an adult because						9
of this teacher(s)	64	31	4	0	2	%
The teacher(s) let me know what they are working						
on in class	76	21	2	0	2	%
The teacher(s) contacts me personally to discuss my						
child (strengths, weaknesses)	64	18	13	5	0	%
The teacher(s) provides suggestions for how to						
support my child in school	72	20	7	0	1	%

ADDITIONAL ITEMS

How much do you agree with the following statements?

	SCALE: COMPLETELY MOSTLY A LITTLE	NOT AT ALL NO RESPONSE
•		
	I'm happy with my child's summer learning	
,	opportunities.	32 35 20 7 5 %
	I feel like grading practices in this school are fair	60 34 4 1 2 %
	The children at this school respect the school staff	67 31 1 0 2 %
	School ID - 400076 Network - Charter	

